

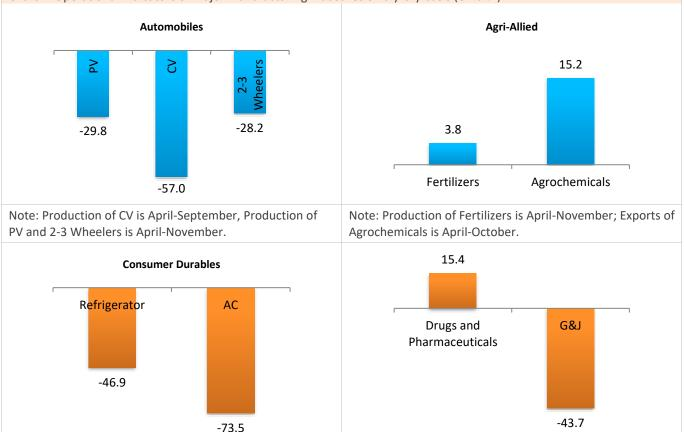
# **Industry Charts**

Monday, 4 January 2021

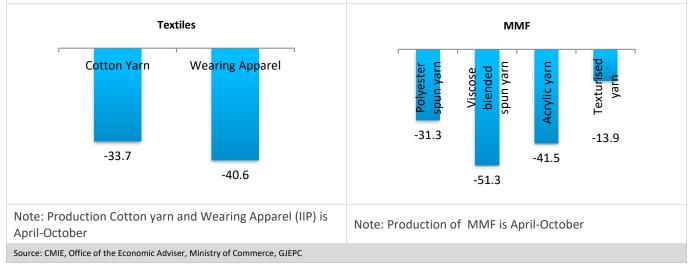
1 Mell

## Manufacturing

Chart 1: Operational Indicators of major manufacturing industries on a y-o-y basis (Unit: %)

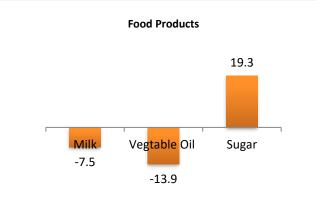


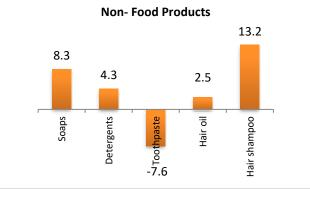
Note: Air Conditioner and Refrigerator production is April-<br/>OctoberNote: Exports of G&J and Exports of Drugs and<br/>Pharmaceuticals is April-November



## **FMCG**

Chart 2: Cumulative Production on a y-o-y basis (Unit: %)



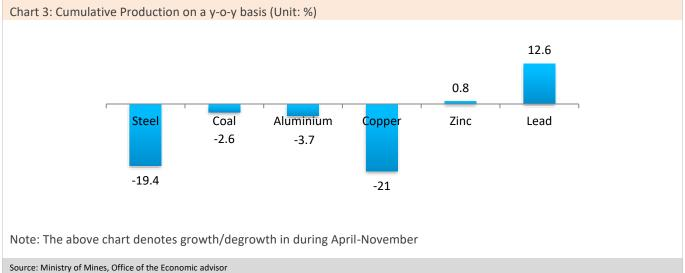


Note: Vegetable Oil Production is November-October; Milk and Sugar Production is April- October

Note: Non Food Products Production is April-October

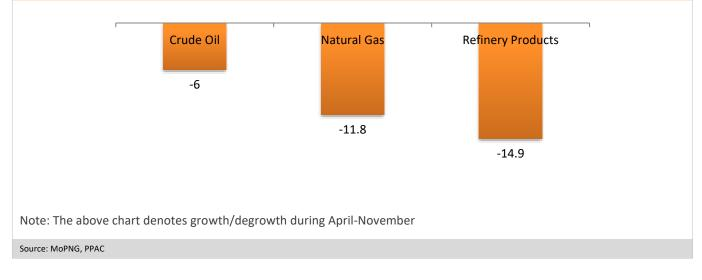
Source: CMIE

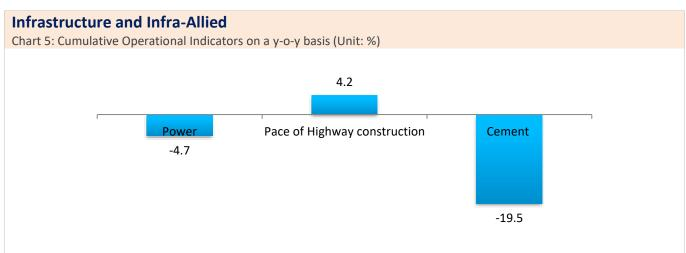
#### **Metals**



**Oil and Gas** 

Chart 4: Cumulative Production on a y-o-y basis (Unit: %)



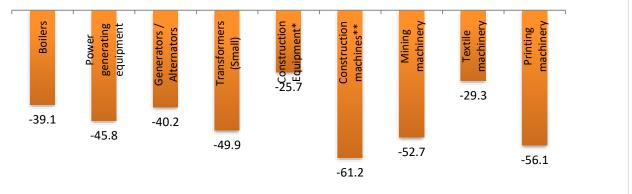


Note: The above chart denotes growth/degrowth in Power Generation, Pace of Construction of National Highways and Cement Production during April-November

Source: Office of the Economic Adviser, Ministry of Roads and Highways

#### **Capital Goods**

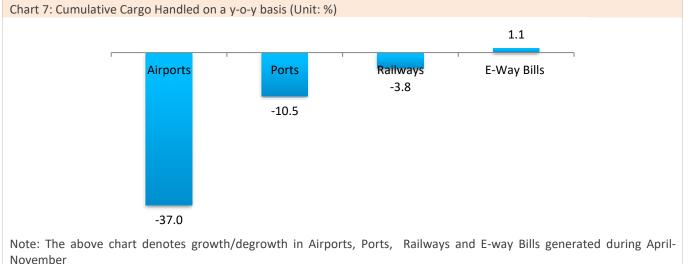




Note: Production of Capital goods is during April-October; \* includes Material handling, lifting and hoisting equipment; \*\* incl. bull-dozers and road rollers

Source: CMIE

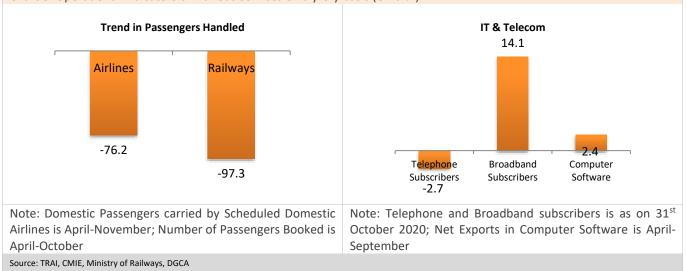
#### Freight



Source: AAI, IPA, Ministry of Railways

## **Services**

Chart 8: Operational Indicators on various services on a y-o-y basis (Unit: %)



Contact: Madan Sabnavis Chief Economist madan.sabnavis@careratings.com

91-22-6837 4433

Urvisha H Jagasheth Research Analyst urvisha.jagasheth@careratings.com 91-22-6837 4410

#### Mradul Mishra (Media Contact) mradul.mishra@careratings.com 91-22-6754 3573

Disclaimer: This report is prepared by CARE Ratings Limited. CARE Ratings has taken utmost care to ensure accuracy and objectivity while developing this report based on information available in public domain. However, neither the accuracy nor completeness of information contained in this report is guaranteed. CARE Ratings is not responsible for any errors or omissions in analysis / inferences / views or for results obtained from the use of information contained in this report and especially states that CARE Ratings has no financial liability whatsoever to the user of this report

#### **CARE Ratings Limited**

Corporate Office: 4th Floor, Godrej Coliseum, Somaiya Hospital Road, Off Eastern Express Highway, Sion (East), Mumbai - 400 022



